# SHL.

# SHL Release Notes

14 July 2023



SHL

# **Remote Audio and Video Proctoring - NEW**

#### What is Remote Video and Audio Proctoring?

These are new capabilities of automated remote proctoring features, where the recruiter will be able to capture periodic audio and video snippets of the participant throughout the assessment workflow.

With these Proctoring features a new AI proctoring feature is also made available which is called "Multiple voice detection". If Multiple voice detection is enabled, then it would detect if there were multiple voices present or not in the audio snippets captured during the assessment workflow.

#### Why did we build the Remote Video and Audio Proctoring?

Customers are not able to identify whether someone is prompting/helping the candidate through verbal cues while taking an assessment. Moreover, with the current image based proctoring solution, customers are not able to identify if the candidate performed a suspicious activity (like looking at their phone, looking around, gazing sideways, etc.) for a moment, or was indulged in it for longer duration.

So, these new automated proctoring features along with the integration of Al proctoring features provide better proctoring coverage and analysis to a recruiter. The new Al proctoring feature 'Multiple voices detected' detects if there are multiple speakers present in the background/environment where the candidate is attempting the assessment.

These enhanced features aim to foster integrity and safeguard test security, ensuring fairness for both customers and candidates. By addressing existing limitations in our proctoring solution, these advanced capabilities will propel SHL's proctoring services to the same level as our competitors in this field.

#### What is the customer impact of Remote Audio and Video Proctoring?

<u>New Customers</u> – These features will have to be switched 'ON' for a company to enable the recruiter to start using it for their project.

<u>Existing Customers -</u> There's no change for existing customers. These features are switched OFF by default until the client requests to enable them.

When these features are enabled on company level, the recruiter will see the audio and video snippets captured throughout the assessment workflow along with additional AI analysis on "Multiple voice detected" in the reports. While in standard excel export, you will see if a new column "Multiple voice detected" having values "Yes" or "No" if enabled else NA.





#### What do Remote Video and Audio Proctoring look like?

#### A. Turning it ON for a company

A.1. Customers can get this enabled with the help of Account manager/ Managed services (MS).

#### B. **Enabling proctoring in a project**

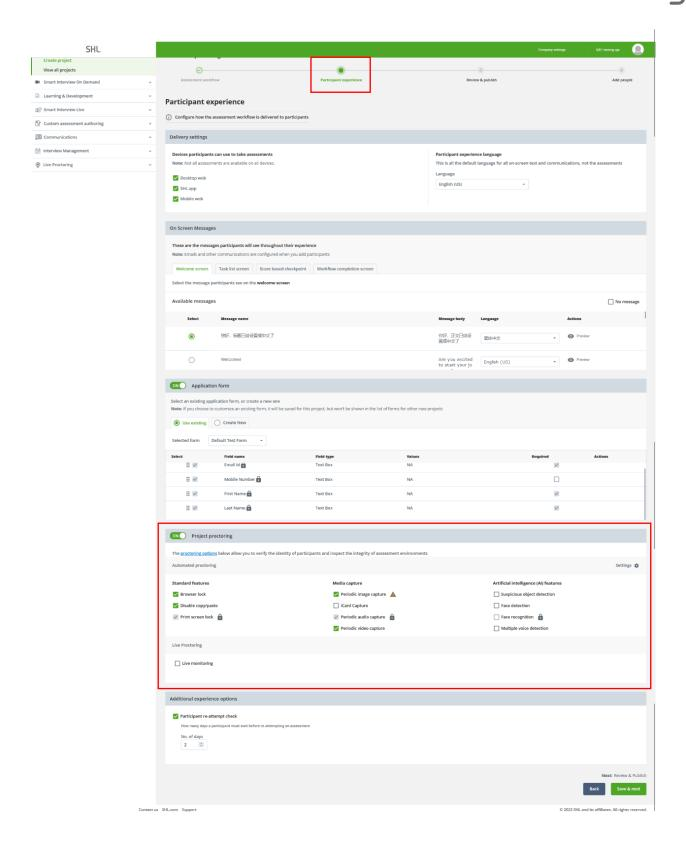
Once the Proctoring features are turned ON then these will be coming on the participant experience step under the project proctoring setting in the create/manage journey. Under Proctoring setting you will see two things-

- 1.1. Automated proctoring
- 1.2. Live proctoring

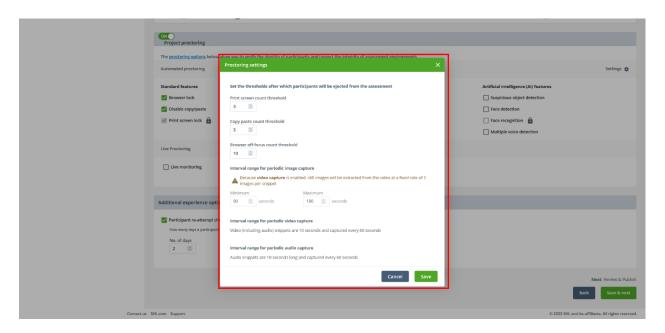
Note: By default, all the standard proctoring features will be turned ON.



SHL







#### C. Candidate attempts the assessment with video/audio proctoring features turned on.

On Candidate experience there are no visible changes while Audio and Video proctoring are background functions.

#### D. Reviewing proctoring results on the report/excel (Only supported on Reportica)

Proctoring chapter of the report has been updated to reflect additional information captured in context of audio/video proctoring:

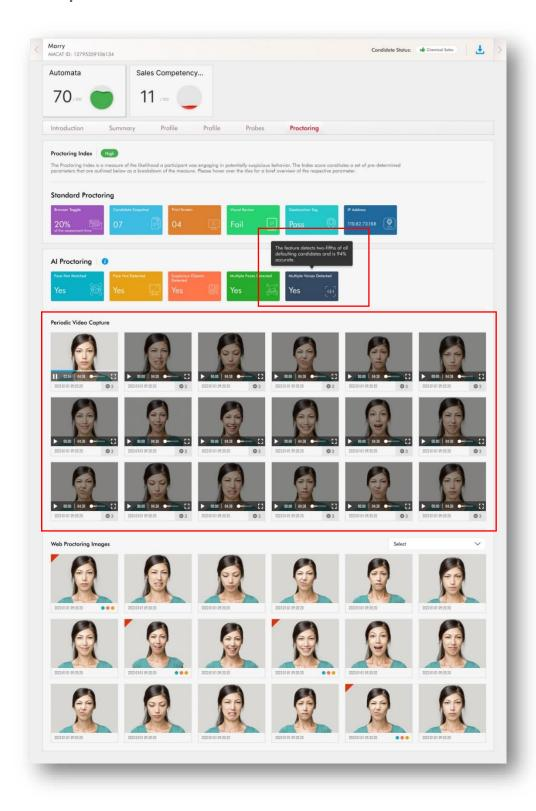
- **Audio snippets** periodic audio snippets captured during the test session with timestamp and no. of voices detected in each snippet
- **Video snippets** periodic video snippets captured during the test session with timestamp and no. of voices detected in each snippet
- **Multiple Voices Detected** An overall metric to confirm whether multiple voices were detected during the test session or not.

With inclusion of audio/video snippets in report, recruiters can manually review these snippets to understand whether audio prompts were given to participants or were there any discussions in the background.





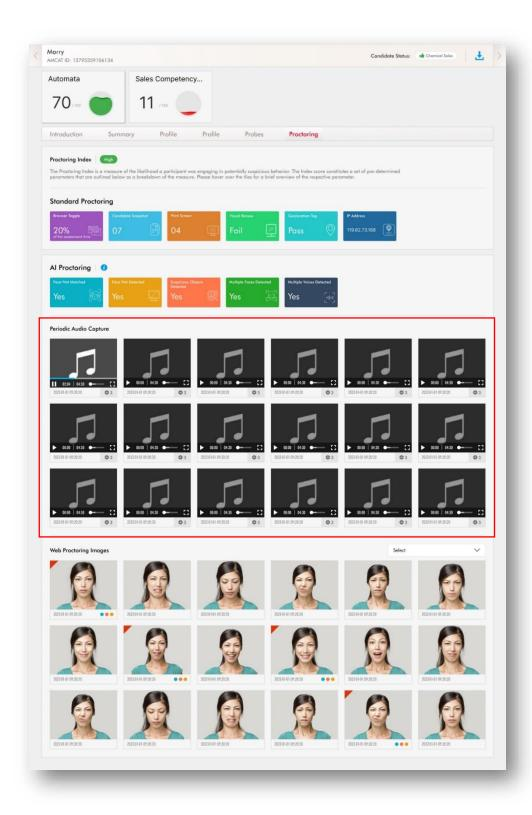
### **Web Reports**









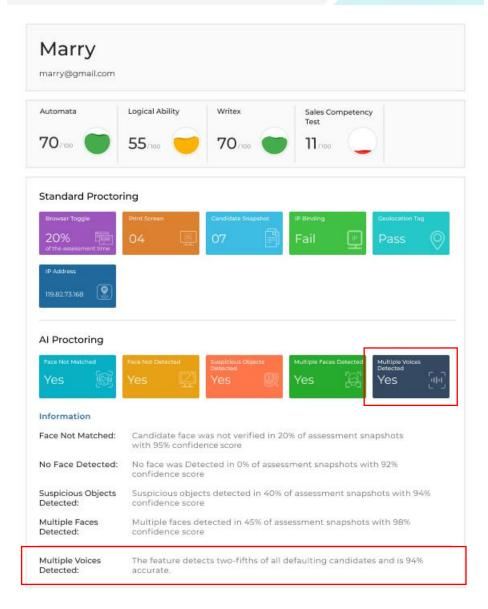






#### **PDF Report**

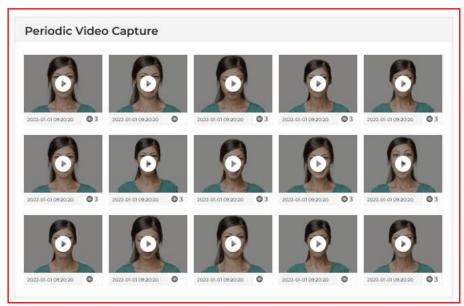


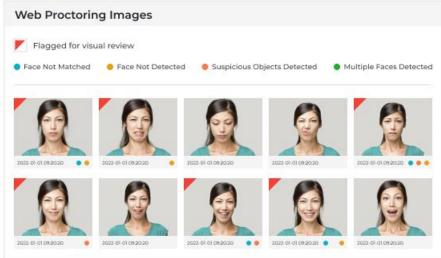


© 2023 SHL and/or its affiliates. All rights reserved. | 01 / 02



# SHL.





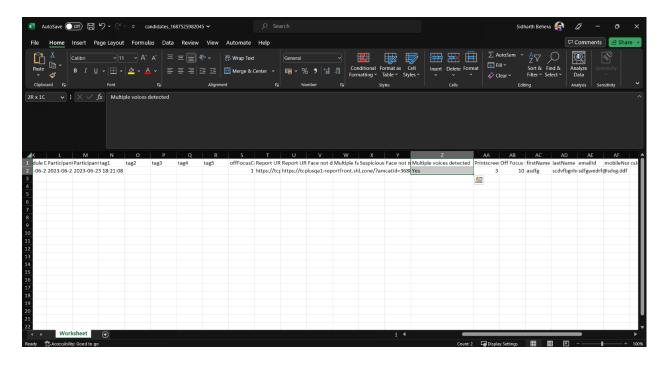
© 2023 SHL and/or its affiliates. All rights reserved. | 02/02





#### **Excel export**

A new column for the Al solution" Multiple voices detected" has been added to the reports to address if multiple voices are present or not. The value comes as "Yes or No" if enabled else kept" blank".



#### **Callouts:**

- 1. <u>Assessment Coverage</u> The feature is available for non-audio/video input-based assessments. It's not available for "Smart Interview On Demand" and "SVAR" yet.
- 2. <u>SHL App</u> The new proctoring features will work on SHL app with older candidate experience ONLY (amcatglobal), while on web it will work on older candidate experience (amcatglobal) as well as new candidate experience (SHLE).

Platform:				Availability: 07 July 2023
	TalentCentral™	$\boxtimes$	TalentCentral+™	
	360/MFS		SHL App	
	Insights			



SHL

# Updates to the 360 task and report card status - New

#### What are the latest improvements?

We have enhanced the visibility of the project status for participants, using our 360 task tiles.

The 'new' label serves as a time marker, helping participants easily identify tasks from different projects, based on the creation date.

The feature displays status in three ways:

- Added today this label appears on tasks that were added on the current date.
- Added yesterday this label is for tasks that were added on the previous day.
- **Date** this label displays date when the project was created.

We have introduced an interactive "new" label situated at the top right corner of all task and report cards. This label will disappear once a participant clicks on a respective card, providing a clear indication of newly added or unviewed tasks and reports.

Additionally, the 'reports' section now features the generation date on each report card.

#### Why did we introduce date labels and new task indicators?

This feature has been built to enhance user experience by improving clarity and navigation within the platform. The feature helps users in the following ways:

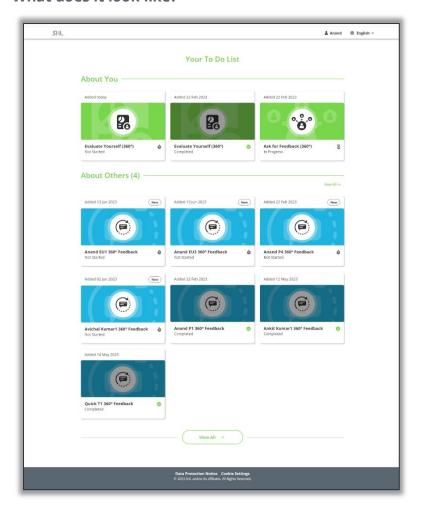
- **Better task management**: with the new labels such as "Added today", "Added yesterday", or the exact date, users can easily differentiate between tasks from various projects and keep track of when each task was created. This enhances their ability to manage tasks and prioritize their work accordingly.
- **Improved report visibility**: by adding the generation date on each report card, users can quickly understand when each report was produced, which could be critical for understanding the context and relevance of the report.
- **Clear indication of new content**: the "new" label on tasks and report cards, helps users easily identify any new or unviewed content. This ensures they do not miss out on any recent updates or tasks.

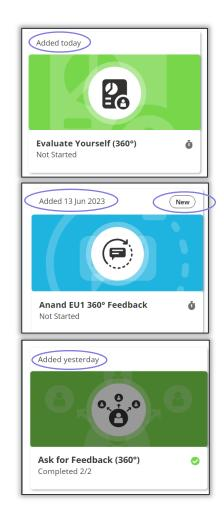
#### How do customers access this new feature?

We have made it incredibly easy for our customers to access this new feature. The enhancements are integrated seamlessly into the '360' platform. The labels will automatically appear on your task and report cards, helping you differentiate between different projects, identify new content, and understand when each report was generated.

This feature is now a standard part of the '360' platform, ensuring that all our users benefit from these enhancements without the need for any extra steps.

#### What does it look like?







Platform:			Availability: 18 July 2023	
	TalentCentral™	TalentCentral+™		
$\boxtimes$	360/MFS	SHL Apps		
	Insights			

# **Face Match Feature - Improvement**

#### What is the Face Match Feature?

Face match is an Al proctoring feature on TalentCentral+ where we detect if the participant's picture taken during the id card image capture matches with participant's snapshots taken throughout the participant journey. We're making two improvements to this feature:

- Reports and score extracts on TalentCentral+ showed face match results in different formats reports focused on 'faces not matched', while the score extracts focused on 'faces matched'.
  Going forward, we're adapting the negative verification logic in the score extracts to make it similar to the reports.
- Outcome of the face match logic included cases when faces were not detected. Given that we separately report face not detected scenarios, we're removing that from the face match logic so that it only reports on whether participant's faces matched or not across the journey.

#### Why did we build Face Match Feature?

To improve clarity and eliminate confusion, we have made the decision to align the logic used in both Excel and candidate reports. Consequently, we will no longer include positive verification (current logic in the Excel export) and will adopt the negative verification logic employed in the candidate reports. To maintain consistency in labels, both the excel and the report will use the same labels – "Face not detected" and "Face not matched".

#### What is the customer impact of Face Match Feature?

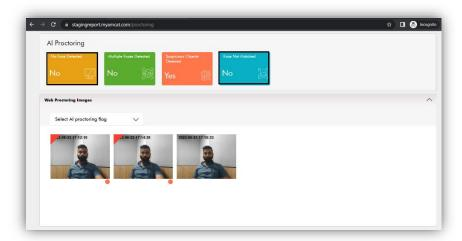
- This feature will inform customers in case there is a difference in the Id image and the human appearing for the assessment there by preventing any malpractice.
- Results of this feature can be viewed on the excel and report.





#### What does Face Match Feature Look like?

• Values for "Face not detected" and "Face Not Matched" will be visible on excel and report.



Platform:				Availability: 26 June 2023
	TalentCentral™	$\boxtimes$	TalentCentral+™	
	360/MFS		SHL Apps	
	Insights			



# **Product Availability - Verify**

Product	Language
Verify Checking (2022 version)	French
	German
	Latin American Spanish
	Brazilian Portuguese

Platform:			Availability: 12 July 2023
$\boxtimes$	TalentCentral™	TalentCentral+™	
	360/MFS	SHL Apps	
	Insights		

